

ARTIST INFORMATION

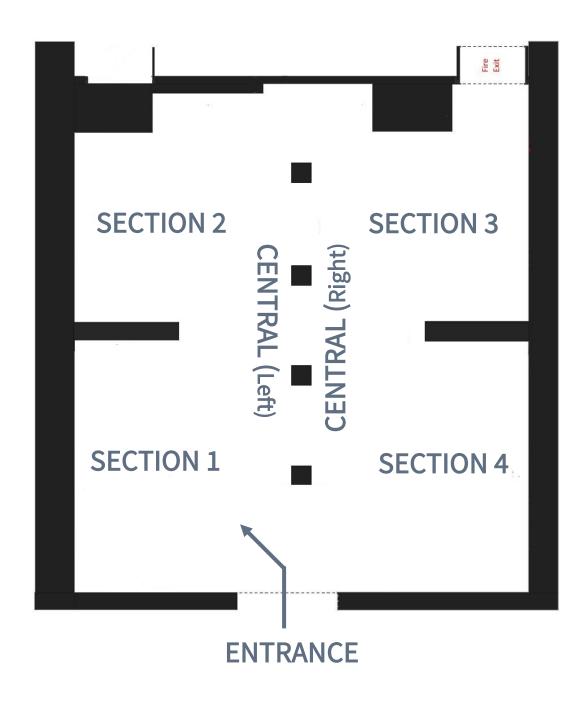
Please read for more information about our modern makers and their work.





GALLERY FLOOR PLAN

The statements in this document follow the exhibition clockwise from the entrance.



SECTION 1

Robin Mclaughlin

My final pieces are inspired by a variety of objects linked to the Rococo period within the Museum. A contemporary colour palette with exploration of scale and layering has been used, taking the imagery in a new direction.

Instagram @mclaughlintextiles



Eve Quincey

My concept is based upon The Bowes Museum's extensive art collection, Baroque mirrors, golden frames and wood panelling decorating the walls. I was inspired by their 2022 *Journey in Colour* exhibition and my work focuses on bright clashing colours, composition and expressive mark making using traditional and digital techniques to produce my final outcomes.



Instagram @evequinceyart

Lyndon Lowe

Exploring the notion of curation and display these works involve the process of interpreting, assembling and composing found objects and ephemera in a considered way.

The distinctive personality of the collages is an antidote to mass produced products that



are all too often homogenised and impersonal.

The collages have a contemporary yet timeless aesthetic that will compliment both modern and traditional interiors.

Instagram @lyndonlowestudio

Rachel Creevy

My inspiration came initially from observing tiny details within the collection which then developed into a concept based around the title "Fantastical Beasts".

I have produced a three-dimensional upcycled house which contains tiny animals and features my digital wallpaper, as well as a scarf with giant fish, and a colour-separated printed length as final outcomes.



Instagram @rachcreatez

Jennifer Oakley

Twisting The Bowes Museum's classical collection into the Punk subculture with the aim of creating a young alternative space in the gallery. Specializing in photography, drawing, digital development, and collage, my work distorts and modernises The Bowes' famous imagery into dark colours and urban grunge. My project culminates in an A2 furnishing design, an 80cm x 30cm embroidered fashion scarf, a macabre clay sculpture and a



three meter long screen-printed cotton length.

Email Jen.Oakley.Portfolio@gmail.com
Instagram @Jen.Oakley.Portfolio
Website sites.google.com/view/jenoakleyportfolio

Mads Sutherland

In my work, I aimed to merge my vibrant and modern experiments with illuminated discharge and foiling with the decorative midnineteenth century objects at The Bowes Museum to create a strange hybrid that modernised the contents of the Museum but didn't decimate the beautiful aspects of it.



Chloe McKenna

I focused on the
Baroque aspect found
in the work of the
Museum in places such
as the gold frames on
the paintings. My work
has been created
around Joséphine's



pink dress as I found that to be one of my favourite aspects of the Museum.

Tabitha May

Many of the artefacts in The Bowes
Museum inspired my project
including the floral paintings and
the logo on the entrance door arch.
I wanted to depict the previous
artists' work at Bowes in my work
in print form and with multiple
objects in a new composition. My
final outcomes include a handpainted plate and a hand-painted
and screen-printed three metre
length.



Robyn Hart

For my final piece I have created a three metre length and plate. My concept was inspired by the Rococo style antiques and furnishings. The focus of my final piece was the inevitability of time and



this was shown through prints and drawings by of pots with flowers growing through the cracks.

Scarlett Tyler

I was inspired by the Baroque frames and decorative aspects of the ceramics which led me to create digital collages that I used to develop and create my three metre hand printed length and two plates.



Instagram s s draws

Grace Cooper

My concept is based around the floral designs presented on the decorative plates in the Museum. I have used designs and colours inspired by the exhibitions throughout



the Museum to create fitting but unique pieces including a three-metre length of silk and a handprinted decorative plate.

Emily Alderson

Taking inspiration from various floral patterns and motifs found on dresses and plates in The Bowes Museum, I created pieces that explored taking a simple and classic design and making it feel new and contemporary. I did this by using modern techniques and vibrant, bold colours.

Instagram Emilydrawsstuff



Frances Fletcher

As part of the project, I looked at colour and composition to create a variety of samples that have a contemporary aspect. My final outcomes are a three metre fabric length and a decorative plate which were both inspired by artefacts from the museum.

Instagram @ffletcher.designs



Emily Webber

A lot of my project was inspired by the Silver Swan automata mixed with other artefacts found at The Bowes Museum, including the symmetrical table tops as well as ceramics. I



enjoy the symmetry and I linked it to my love of mandalas. The main focus for my three metre length was antique blue and white china.

Instagram @emily.textiles

Laura McIlveen

My work takes inspiration from the ceramics and the architecture of the Museum. I experimented with scale and colour and used both traditional and digital techniques to produce a range of contemporary outcomes. I wanted to explore the ideas of embracing imperfections within artefacts as I think this is often overlooked within museums.



Laura Wigham

My final outcomes were inspired by the artwork depicting *Paradise Lost* on the *Sèvres Porcelain Table*. I was influenced by the layers of nature in the painting, with an eclectic mix of plants



and animals, and I illustrated these with a contemporary aesthetic, bold shapes, and an organic, vibrant colour palette.

Instagram @lauraslinoco

Becca Delenn

My work is completely inspired by the stained-glass windows featured in The Bowes Museum. I was enthralled with the idea of movement in the glass and the different looks/textures created with just



the one material. But I was also influenced by the contrast and communication between the colours featured within the original window.

SECTION 2

Katie Hammond

My concept is based upon the replica food displayed in the Museum. I manipulated colour and form to generate vivid and surreal designs.

I have produced a digitally designed scarf with a hand rolled edge & embellishment; a three metre handprinted, colour-separated length of fabric; and a frame for a convex mirror made from recycled wood.



Instagram @katie.l.hammond

Charlotte Tupling


My artwork is based upon the *Pair of Cats*, c.1900; *Robots*; the white geometric *Op-Art Dress* and figure of a *Rhinoceros* from The Bowes Museum. Using hand and digital techniques, I have created contemporary outcomes, bringing a modern twist to the collections. I love creating bold, colourful and stylised pieces so have made sure my work portrays this style.



Instagram @charlstextiles

Ada Malegowska

My concept combines architecture and the surrounding landscape of The Bowes Museum with stylised shapes and vibrant colours.
My product line features sublimation printed scarves, a colour-separated length reminiscent of my furnishing design and a casted bust.
I'm a surface designer with a focus on geometric patterns and digital design.



Chloe White

My concept is based upon the Rococo art period. I had taken inspiration from the artefacts within the Museum including the decorative clock. I focused my outcomes upon the colour schemes of the Rococo period, influenced by paintings of the time and decorative golden Baroque. Hand -detailing will be influential progressing forward.



SECTION 3

Laura Wigham

My final outcomes were inspired by the artwork depicting *Paradise Lost* on the *Sèvres Porcelain Table*. I was influenced by the layers of nature in the painting, with an eclectic mix of plants and



animals, and I illustrated these with a contemporary aesthetic, bold shapes, and an organic, vibrant colour palette.

Eve Quincey

My concept is based upon The Bowes Museum's extensive art collection, Baroque mirrors, golden frames and wood panelling decorating the walls. I was inspired by their 2022 *Journey in Colour* exhibition and my work focuses on bright clashing colours, composition and expressive mark making using traditional and digital techniques to produce my final outcomes.



Instagram @evequinceyart


Maggie Gregg

After our visit to The Bowes
Museum to take photographs of
the building and artefacts within
the Museum I designed a three
metre length of fabric and
decorated a plate. I constructed
linen fabric panels with a range of
image transfers of photos taken
and my own drawings of the
photos. I also covered the plate
with an image transfer on linen.



Elissa Kinnersley

Throughout this module I have based my work on the florals and nature shown within The Bowes Museum. Using my own style of digital drawing and hand embroidery I have created several outcomes linking to The Bowes Museum following a contemporary style through colour, imagery and contemporary feeling.



Jessica Shaw

My concept is based upon The Bowes Museum grounds, focusing on the way nature is overtaking. The lost botany collection of Mary Eleanor Bowes and portraits within The Bowes Museum collection are depicted on my scarf design.



Ellana Hancock

My concept was inspired by various artefacts within the collection, linked with the idea of 'ecobrutalism,' specifically in the use of sustainable and unconventional materials, and experiments with a range of processes. My outcomes are a furnishing design and printed length, ceramic pieces, and a digitally printed and embroidered scarf.



Stacie Guest

While creating designs in relation to The Bowes Museum I took inspiration from several collections that were displayed during my visit.. However, it was mainly the ceramics which were influential in the theme of my project depicting the natural world. Allowing development of imagery in my various outcomes.

Instagram @stace textiles



SECTION 4

Lyndon Lowe

Exploring the notion of curation and display these works involve the process of interpreting, assembling and composing found objects and ephemera in a considered way. The distinctive personality of the collages is an antidote to mass produced products that are all too often homogenised and impersonal.



The collages have a contemporary yet timeless aesthetic that will compliment both modern and traditional interiors.

Instagram @lyndonlowestudio

Frances Fletcher

As part of the project, I looked at colour and composition to create a variety of samples that have a contemporary aspect. My final outcomes are a three metre fabric length and a decorative plate which were both inspired by artefacts from the museum.

Instagram @ffletcher.designs



Lianne Hubbert

The idea of the 'materiality' of the things around us absorbing memories, dreams, life and places was the initial inspiration of my work. This provides me with the landscape to weave in my narrative and explore a deeper experience of place,



belonging and stories using combinations of digital media and drawing. Like Josephine, my travels in Europe have provided me with inspiration particularly graffiti and street art from Venice, Paris and Barcelona.

Megan Stoddart

For my outcomes, I've been inspired by The Bowes Museum exterior, grounds and varied artwork from the Museum. I have used a traditional outlook when creating my artwork, working with a combination of hand and digital textile techniques, to create a contrasting bright and muted colour scheme.



Daisy Mulcahy

My concept is based upon the Canaletto paintings located within the gallery and the Rococo mirrors in the upstairs bedroom of Joséphine. With the use of digital techniques and my own drawings, I took a



contemporary approach to my designs to produce my final outcomes.

Instagram @daisymdesign
UpWork upwork.com/freelancers/~01c1d27fa480181aff

Karen Harker

The concept for my designs is "The Faces of The Bowes Museum".

Inspired by the River God mask which I used on my printed length, I have used clock faces and the face of the *Portrait of a Lady in Black* to create my



decoupage chair and digitally printed scarf.

Rachel Creevy

My inspiration came initially from observing tiny details within the collection which then developed into a concept based around the title "Fantastical Beasts".

I have produced a three-



dimensional upcycled house which contains tiny animals and features my digital wallpaper, as well as a scarf with giant fish, and a colour-separated printed length as final outcomes.

Instagram @rachcreatez

Megan Stoddart

For my outcomes, I've been inspired by The Bowes Museum exterior, grounds and varied artwork from the Museum. I have used a traditional outlook when creating my artwork, working with a combination of hand and digital textile techniques, to create a contrasting bright and muted colour scheme.



CENTRE (Left)

Creative Kids Saturday Club

Collaborative project with The Northern School of Art's Creative Kids Saturday Club.



Marlee Taylor

My work is based on vintage/old toys. I have taken inspiration from the toys that are displayed in the Museum. I used and observed old toys to draw and create my designs. I aimed to create a sense of nostalgia relating to my concept of preloved/well-loved.

Instagram @ marleetaylor art



Scarlet Fox

My body of work is inspired by the religious iconography found in the Orange Picture Gallery. My work takes classic elements of colour and contrasts it with contemporary imagery in order to invoke an emotional response.



My work includes a sublimated scarf, a colour-separated length and an installation piece all relating to my concept.

St George's C of E Academy

Collaborative project with Key Stage 1 pupils at St George's C of E Academy, Middleton St George (Darlington).



CENTRE (Right)

Bishop Auckland College

Collaborative project with the Extended Diploma Art and Design students at Bishop Auckland College.



Kieran Harper

I have based my work off floors, broken vases, cracked vases and frames and put them in to a geometric design which I like. I wanted to liven the museum up to attract more people to come visit the museum.



Daisy Mulcahy

My concept is based upon the Canaletto paintings located within the gallery and the Rococo mirrors in the upstairs bedroom of Joséphine. With the use of digital techniques and my own drawings, I took a contemporary approach to my designs to produce my final outcomes.



Instagram @daisymdesign
UpWork upwork.com/freelancers/~01c1d27fa480181aff

Bader Primary School

Collaborative project with Key Stage 1 and 2 pupils at Bader Primary School, Thornaby (Stockton-On-Tees).







